Cite this: Chem. Commun., 2011, 47, 7626-7628

www.rsc.org/chemcomm

COMMUNICATION

Cucurbit[7]uril: an amorphous molecular material for highly selective carbon dioxide uptake[†]

Jian Tian,^{*a*} Shengqian Ma,^{*b*} Praveen K. Thallapally,^{*a*} Drew Fowler,^{*c*} B Peter McGrail^{*a*} and Jerry L. Atwood^{*c*}

Received 6th May 2011, Accepted 31st May 2011 DOI: 10.1039/c1cc12689j

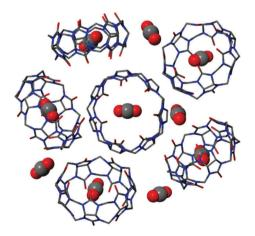
Cucurbit[7]uril (CB[7]), in its amorphous solid state, shows one of the highest CO₂ sorption capacities among known organic porous materials at 298 K and 0.1 and 1 bar. In addition to the highest CO₂ capacity, CB[7] also shows remarkable selectivity of CO₂ over N₂ and CH₄. These properties, along with the existence of readily available precursors, indicate amorphous CB[7] might find applications in recycling CO₂ particularly considering the easy synthesis and potentially low manufacturing costs.

The desire to reduce greenhouse gas emissions has stimulated significant interest in sequestration of carbon dioxide (CO_2) from major emission sources, such as power plants and industrial facilities.¹ In this regard, various alkyl amine solutions have been widely used in industry to selectively capture CO_2 from the flue gas through a chemsorptive process.² Although such systems have achieved significant sorption capacities, major drawbacks including degradation of the solvent and the high temperature required to regenerate the adsorbed gas, leading to low energy efficiency and high cost.³ Therefore, alternative concepts such as physical sorption on porous solids have been proposed.

Recently, metal–organic frameworks (MOFs) or porous coordination polymers (PCPs) have drawn a great deal attention as very promising adsorbents.⁴ These hybrid materials generally have exceptional high surface areas, tunable functionalities and significant CO₂ sorption capacity and selectivity.⁵ However, the majority of MOFs and PCPs are sensitive to water, a major component in flue gas, thus creating barriers for MOFs and PCPs to be utilized in CO₂ capture and sequestration. On the other hand, low-density porous organic hosts, particularly supramolecular organic frameworks (SOFs) assembled from cheap, robust and readily available organic molecules, may be

good alternatives as CO_2 adsorbents.^{6,7} One recent example is the organic host cucurbit[6]uril (CB[6]), which assembles into a honeycomb-like structure with isolated 1D nanochannels and shows highly selective CO_2 sorption.⁸ Nevertheless, relatively few types of SOF materials show permanent porosity, as most SOFs are not sufficiently robust to retain microporosity upon guest removal. Thus, amorphous molecular solids with intrinsic microporosity as synthesized may be of great importance for large-scale CO_2 capture applications in industry. Herein, we report a well-known molecular cage compound, CB[7], retains significant porosity in its amorphous solid state and shows highly selective adsorption towards CO_2 and SO_2 (Scheme 1).

Organic amorphous molecular solids have been largely neglected in the gas adsorption arena due to two main reasons: (1) organic molecules tend to pack into a dense phase to maximize attractive inter- and intra-molecular interactions in the solid state, which generally precludes the formation of large voids and channels;⁹ (2) it is very difficult to characterize the intrinsic structure of amorphous molecular solids due to the loss of crystallinity. Previously, we have reported porous amorphous molecular materials based on "Noria" and its derivatives.¹⁰ These molecules possess large accessible internal cavities in a rigid molecular structure, which was considered a key feature to alter the close-packing in the amorphous solid state. Inspired by this phenomenon, we decided to study



Scheme 1 Schematic diagram of CO₂ molecules stored in the amorphous solid of CB[7].

^a Energy and Environment Directorate, Pacific Northwest National Laboratory, Richland, WA 99352, USA.

E-mail: Praveen.Thallapally@pnl.gov; Fax: +1-509-371-7249 ^b Department of Chemistry, University of South Florida, Tampa, *FL 33620, USA*

^c Department of Chemistry, University of Missouri-Columbia, Columbia, MO 65211, USA. E-mail: atwoodj@missouri.edu; Fax: +1-573-882-2754

[†] Electronic supplementary information (ESI) available: Experimental procedures, structural description of CB[7]. Thermal analysis, gas adsorption isotherms at different temperatures. See DOI: 10.1039/ c1cc12689j

organic hosts with similar 'hollowed-out' structural features, focusing on the readily available CB[7], which has a larger inner cavity (279 Å³) compared to the molecules of the 'Noria' family.

CB[7] can be readily prepared ($\sim 10^2$ gram scale) in high vield by one-pot synthesis from cheap starting materials. glycoluril and formaldehyde.¹¹ Like its analogue CB[6], the molecule has an enclosed cavity accessible through two identical carbonyl-laced portals. The diameters of the cavity and the portal are approximately 5.4 Å and 7.3 Å, respectively, large enough to incorporate various gas molecules and small guest molecules.¹² CB[7] was precipitated as an offwhite powder during the workup, which was proved to be amorphous by powder X-ray diffraction and selected area electron diffraction (SAED). Thermogravimetric analysis (TGA) of freshly synthesized CB[7] reveals a rapid weight loss of 15% up to 150 °C, corresponding to the liberation of the enclosed solvent and water molecules, followed by a wide plateau region until 370 °C, where the solid starts to decompose. Notably, the solvent-free powder of CB[7] gains weight quickly upon cooling in the air, implying the solid contains porosity and uptakes surrounding gases.

The sorption capacity of bulk CB[7] was measured volumetrically up to 1 bar at 297 K for CO₂, CH₄ and N₂ under isothermal conditions (Fig. 1). CB[7] showed an exceptionally high CO₂ sorption capacity with little hysteresis $(50 \text{ cm}^3 \text{ g}^{-1}, 10 \text{ wt}\%, 2.3 \text{ mmol g}^{-1})$, which is higher than those of any known organic molecular porous materials. Most remarkably, at 0.1 bar, a typical partial pressure of CO₂ in flue gas, the CO_2 uptake of CB[7] is up to 48 mg g⁻¹ (1.1 mmol g^{-1}), which is the highest capacity among any porous organic molecular solids and even superior to that of many MOFs. The BET surface area of the material is calculated to be 293 m² g⁻¹ from the isotherm of CO₂ at 196 K (see ESI). In contrast, the N₂ sorption capacity of CB[7] is very low with only 5.5 cm³ g⁻¹ (0.25 mmol g⁻¹) at 1 bar and RT. Surprisingly, N_2 gas was not detectably absorbed at 77 K, indicating that N_2 molecules are unable to diffuse into the pores due to the low kinetic energy of N2 at such a temperature. As for CH4, CB[7] uptake only 6.0 cm³ g⁻¹ at 1 bar and RT. The high selectivity of CO₂ over CH₄ and N₂ can be ascribed to the high charge density at the oxygen sites of the portal which might facilitate local-dipole/quadrupole interactions with CO₂ that would be absent for CH₄ or N₂. In addition, the electron lone pair on nitrogen may have strong interaction with CO₂ molecules which accounts for high uptake. The absorbed CO₂ in CB[7] can be mostly regenerated by the pressure swing process and the remaining trace CO₂ can be fully liberated by heating at 50 °C under vacuum. The CO₂ storage capacities of amorphous CB[6] solid were also investigated at 297 K to confirm its porosity and compare with those of CB[7]. It was found that at 0.1 and 1 bar pressure, 5 cm³ g⁻¹ and 25.2 cm³ g⁻¹ CO₂ could be stored in CB[6] solid, corresponding to 0.23 mmol g⁻¹ and 1.2 mmol g⁻¹ respectively. This implies that at low pressure, CB[7] has a higher affinity for CO₂ than CB[6] in the amorphous solid state, which may ascribe to combined factors of pore sizes and numerous adsorption sites.

To investigate the high affinity of CB[7] toward CO_2 , the enthalpy of CO₂ adsorption was estimated from the sorption isotherms at 273 K and 297 K using the virial equation. At zero coverage, the enthalpy of CO₂ adsorption is as high as 40.0 kJ mol⁻¹, which is significantly higher than those of porous organic solids and can be comparable to those of MOFs with open metal sites or amine-functionalized pore walls for strong CO_2 binding.^{5*f*,*k*} The strongly absorbed CO_2 in the solid is further evidenced by the solid state NMR study. The ¹³C MAS NMR spectrum of the sample containing CO₂ shows, in addition to the broad peaks of matrix carbon atoms, a neat signal at $\delta = 123.6$ ppm which was assigned to the unprotonated carbon of CO_2 (Fig. 2). The remarkable upfield shift of $\Delta \delta_{\rm C} = -1.8$ ppm for the stored CO₂ with respect to the gas phase implies the gas carbon atoms are located as closely as possible to the molecular walls, presumably in close proximity to the negative-charged carbonyl oxygen atoms and or electron-donating nitrogen atoms of host molecules.

Even though it is very difficult to determine the exact CO_2 sorption sites in amorphous CB[7] due to the lack of crystallinity, we can still get some insights based on the isotherms and molecular structure. It is evident by the gas adsorption study that in disordered fashion molecules of CB[7] could not pack efficiently in the solid state to rule out voids. The internal cavity (inside cages) of the molecule could not be blocked or shielded by the neighboring host molecules. In addition, the bulkiness and shape of molecule may also attribute to the generation of the interstitials voids. This is manifested by the calculation of host: guest ratios from the

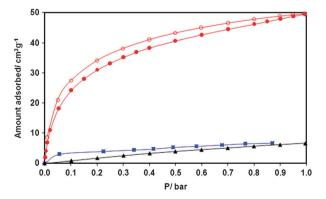


Fig. 1 CO₂ (red circles), CH_4 (blue squares), and N_2 (black triangles) sorption isotherms for CB[7] at 297 K (filled symbols: adsorption; open symbols: desorption).

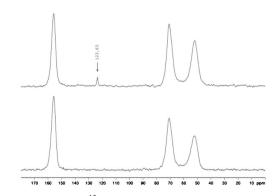


Fig. 2 (a) Solid-state ¹³C NMR spectrum of CB[7] amorphous solid at room temperature (Bottom). (b) With stored CO₂ which give rise to the signal at $\delta = 123.6$ ppm (Top).

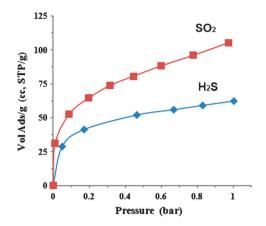


Fig. 3 SO₂ (red squares) and H_2S (blue squares) sorption isotherms for CB[7] at 297 K.

isotherms: the maximum sorption capacity for CO_2 measured at 1 bar and 196 K is 118 cm³ g⁻¹ (5.3 mmol g⁻¹), which corresponds to 6.1 CO₂ molecules per CB[7]. Based on 60% occupancy, the molecular cavity is suitable to accommodate four CO₂ molecules. Thus, the remaining 2.1 CO₂ molecules must be absorbed in the interstitials voids.

The porous solid of CB[7] was also investigated for the storage of other gases of interest, such as SO₂ and H₂S (Fig. 3). It was found that CB[7] showed an exceptionally high affinity toward SO₂. At 1 bar and 297 K, the uptake capacity is measured as 4.7 mmol g^{-1} (105 cm³ g^{-1} , 30 wt%), corresponding to 5.5 mol of SO₂ per mole of CB[7]. Even at 0.01 bar, a typical partial ratio of SO₂ in flue gas, the uptake is still as high as 1.4 mmol g^{-1} (1.6 mol SO₂ per mol of CB[7]). Such a high affinity may largely be ascribed to the strong dipole–dipole interactions between the polar SO₂ molecules and highly charged portal of CB[7]. CB[7] has also exhibited high affinity for H₂S with a capacity of 2.8 mmol g^{-1} (62.5 cm³ g^{-1} , 9.5 wt%) at 1 bar. These results imply the CB[7] solid could be very useful for the removal of SO₂ from flue gas and H₂S for natural gas purification.

In summary, we have reported an amorphous molecular porous materials based on CB[7] and revealed that the porosity is intrinsic to the molecular cage structure. CB[7] exhibits high thermal stability, permanent porosity and remarkable sorption properties toward CO₂ and SO₂ at 1 bar and 297 K. Considering the ease and low cost of preparing these materials, they may find suitable application for recycling CO₂ or removing SO₂ from flue gas stream. These results indicate further investigation of porous solids based on covalently assembled cage molecules for gas separation applications is warranted. Future work will be focused on the investigation of CB[7] analogues with larger molecular cavities (CB[*n*], *n* = 8, 10) for improved CO₂ storage capacities and selectivity.

We acknowledge US Department of Energy, Office of Fossil Energy and partially supported by Office of Basic Energy Sciences, Division of Materials Sciences and Engineering under Award KC020105-FWP12152. PNNL is a multi program national laboratory operated for DOE by Battelle under Contract DE-AC05-76RL01830.

Notes and references

- 1 N. H. Duc, F. Chauvy and J.-M. Herri, *Energy Convers. Manage.*, 2007, 48, 1313.
- 2 Z. Yong, V. Mata and A. E. Rodrigues, Sep. Purif. Technol., 2002, 26, 195.
- 3 (a) G.-W. Xu, C.-F. Zhang, S.-J. Qin and B.-C. Zhu, *Ind. Eng. Chem. Res.*, 1995, **34**, 874; (b) J. Johnson, *Chem. Eng. News*, 2004, **82**, 36.
- 4 For reviews see: (a) J.-R. Li, R. Kuppler and H.-C. Zhou, Chem. Soc. Rev., 2009, 38, 1477; (b) O. K. Farha and J. T. Hupp, Acc. Chem. Res., 2010, 43, 1166; (c) L. J. Murray, M. Dinca and J. R. Long, Chem. Soc. Rev., 2009, 38, 1294; (d) S. Kitagawa and R. Matsuda, Coord. Chem. Rev., 2007, 251, 2490; (e) S. Ma and H. C. Zhou, Chem. Commun., 2010, 46, 44.
- (a) A. R. Millward and O. M. Yaghi, J. Am. Chem. Soc., 2005, 127, 17998; (b) B. Wang, A. P. Côté, H. Furukawa, M. O'Keeffe and O. M. Yaghi, Nature, 2008, 453, 207; (c) O. K. Farha, Yazaydın, I. Eryazici, C. Malliakas, B. Hauser, \cap M. G. Kanatzidis, S. T. Nguyen, R. Q. Snurr and J. T. Hupp, Nat. Chem., 2010, 2, 944; (d) D. M. D'Alessandro, B. Smitand and J. R. Long, Angew. Chem., Int. Ed., 2010, 49, 6058; (e) A. Yazaydin, R. Q. Snurr and T.-H. Park, et al., J. Am. Chem. Soc., 2009, 131, 18198; (f) S. R. Caskey, A. G. Wong-Foy and A. J. Matzger, J. Am. Chem. Soc., 2008, 130, 10870; (g) J. An and N. L. Rosi, J. Am. Chem. Soc., 2010, 132, 5578; (h) A. Demessence, D. M. D'Alessandro, M. L. Foo and J. R. Long, J. Am. Chem. Soc., 2009, 131, 8784; (i) D. Britt, H. Furukawa, B. Wang, T. G. Glover and O. M. Yaghi, Proc. Natl. Acad. Sci. U. S. A., 2009, 106, 20637; (j) R. Banerjee, H. Furukawa, D. Britt, C. Knobler, M. O'Keeffe and O. M. Yaghi, J. Am. Chem. Soc., 2009, **131**, 3875; (k) R. Vaidhyanathan, S. S. Iremonger, G. K. H. Shimizu, P. G. Boyd, S. Alavi and T. K. Woo, *Science*, 2010, 330. 650.
- 6 For reviews see: (a) S. J. Dalgarno, P. K. Thallapally, L. J. Barbour and J. L. Atwood, *Chem. Soc. Rev.*, 2007, 36, 236; (b) N. B. McKeown, *J. Mater. Chem.*, 2010, 20, 10588; (c) J. R. Holst, A. Trewin and A. I. Cooper, *Nat. Chem.*, 2010, 2, 915; (d) A. I. Cooper, *Angew. Chem., Int. Ed.*, 2011, 50, 996.
- 7 For example: (a) J. L. Atwood, L. J. Barbour and A. Jerga, Angew. Chem., Int. Ed., 2004, 43, 2948; (b) P. Sozzani, S. Bracco, A. Comotti, L. Ferretti and R. Simonutti, Angew. Chem., Int. Ed., 2005, 44, 1816; (c) M. B. Dewal, M. W. Lufaso, A. D. Hughes, S. A. Samual, P. Pellechia and L. S. Shimizu, Chem. Mater., 2006, 18, 4855; (d) P. K. Thallapally, B. P. McGrail, J. L. Atwood, C. Gaeta, C. Tedesco and P. Neri, Chem. Mater., 2007, 19, 3355; (e) G. S. Ananchenko, I. L. Moudrakovski, A. W. Coleman and J. A. Ripmeester, Angew. Chem., Int. Ed., 2008, 47, 5616; (f) T. Tozawa, Nat. Mater., 2009, 8, 973; (g) J. Tian, P. K. Thallapally, S. J. Dalgarno and J. L. Atwood, J. Am. Chem. Soc., 2009, 131, 13216; (h) Y. H. Jin, B. A. Voss, R. D. Noble and W. Zhang, Angew. Chem., Int. Ed., 2010, 49, 6348; (i) W. Yang, A. Greenaway and X. Lin, et al., J. Am. Chem. Soc., 2010, 132, 14457; (j) M. Mastalerz, M. W. Schneider, I. M. Oppel and O. Presly, Angew. Chem., Int. Ed., 2011, 50, 1046.
- 8 (a) S. Lim, H. Kim, N. Selvapalam, K. J. Kim, S. J. Cho, G. Seo and K. Kim, *Angew. Chem., Int. Ed.*, 2008, **47**, 3352; (b) H. Kim, Y. Kim, M. Yoon, S. Lim, S. M. Park, G. Seo and K. Kim, *J. Am. Chem. Soc.*, 2010, **132**, 12200.
- 9 A. I. Kitaigorodskii, *Molecular Crystals and Molecules*, Academic Press, New York, 1963.
- 10 J. Tian, P. K. Thallapally, S. J. Dalgarno, P. B. McGrail and J. L. Atwood, *Angew. Chem., Int. Ed.*, 2009, **48**, 5492.
- 11 A. Day, A. P. Arnold, R. J. Blanch and B. Snushall, J. Org. Chem., 2001, 66, 8094.
- 12 K. Kim, N. Selvapalam, Y. H. Ko, K. M. Park, D. Kim and J. Kim, *Chem. Soc. Rev.*, 2007, 36, 267.